

FIRE ALARM SYSTEMS

The Reliable, Capable and Professional manufacturer since 1984

www.horinglih.com













Company Profile

® HoringLih has designed high quality safety and protection products for a wide range of fire alarm systems including detectors, control panels, fire alarm components and many more. The addition of our state-of-the-art manufacturing facility enables us to maintain quality assurance as we continue to expand throughout the whole world. With our distributors serving over 50 countries, we have established a world-wide distribution network.

HoringLih has been in the Fire Alarm market for 31 years and we have built a fine reputation based on our customers' feedback. We continually bring new products into the market because HoringLih knows what customers need.

HoringLih has a long-term devotion to the fire alarm business with only one purpose –

We are concerned about people's life.



CONTENTS

	Addressable	QA16 Addressable Fire Alarm Control Panel	01
	System	QA01, QA05, QA06 Addressable Detectors	02
	-,	QA17 Module Series	03
,		QA19, QA0817 Addressable Manual Call Points	04
05	New Series	Q01 Photoelectric Smoke Detector	05
	Detectors	O05 Combination Smoke and Heat Detector	
	Detectors	Q06 Heat Detector	
		AH-0621 Photoelectric Smoke Detector	
		8011 Photoelectric Smoke Detector	
		AH-0715 Combination Smoke and Heat Detector	
		8016 Heat Detector	
		AH-0933 Mechanical Rate of Rise Heat Detector	
		AHMB-071 Mounting Base NQ12 Resettable Type Smoke Detector	
1 [
	AH-031 Series	AH-031 Series	
	Detectors	AH-0311 Multi-Purpose Smoke Detector	
		AH-0315 Multi-Purpose Smoke and Heat Detector	17
		AH-0316 Multi-Purpose Combination Heat Detector	18
		AHMB-031 Multi-Purpose Mounting Base	19
20	Detectors	AH-9315 Combination Smoke and Heat Detector	20
	Detectors	AHR-871 Mechanical Rate of Rise Heat Detector	
		AH-9920 Mechanical Fixed Temperature Heat Detector	
		AH-0014 Flame Detector	
		AHMB Mounting Base	
		AHMB Implanted-Type Mounting Base	
		NQ9S Single Station Smoke Detector	
		NQ9F Single Station Heat Detector	
		QA31 Single Station Smoke Detector	
		QA23 Carbon Monoxide DetectorAH-0822 Gas Detector	
		ATP-0022 Gas Detector	
	Accessories	AH-0817 Resettable Manual Call Point	31
		AH-0217 Manual Call Point	
		AH-9717 Manual Call Point	
		AH-03127 Electronic Sounder and Beacon	
		NQ618 Fire Alarm Bell 6"	
		NQ418 Fire Alarm Bell 4"	35
		AH-0218 Fire Alarm Bell 6"	36
		AH-9719 Fire Indicating Lamp	36
		AH-413 Remote Indicating Lamp	37
		AH-01313 Remote Indicating Lamp	37
		AH-03128 Detector Testing and Removal Device	38
		AH-07128 Detector Testing Device	38
30	Fire Alarm	QA12 & 5-QA12 Fire Alarm Control Panel	39
	Control Panels	QP Series Fire Alarm Control Panel	40
	Janet anet	AH-03312 Fire Alarm Control Panel	
12_	AA 10:11	OCD 130 Multi Hannyd Cummyaasi yr Cantrul Danid	42
	Multi-Hazard	QSP-120 Multi-Hazard Suppression Control Panel	
	Suppression	AH-03232 Manual Pull Station	
	Systems	AH-03233 Releasing Indicator	43

QA Series

Addressable Fire Alarm Systems

QA series can be in single or 32 loops network configurations. This system is designed for all applications with advantages of easy installation, fast and precise detection and simple maintenance. Friendly HL Fire Tool software saves your time from programming. Reliable QA series definitely meets your demands for safety.



QA16 Addressable Fire Alarm Control Panel



QA01 Addressable Photoelectric Smoke Detector



QA05
Addressable Combination
Smoke & Heat Detector



QA06 Addressable Heat Detector

Addressable Fire Alarm Control Panel

Characteristics

- Each loop can connect up to 250 addressable devices. Maximum networking are 32 loops and total addressable points are 8000.
- Large LCD screen (40 x 15 lines) allows more events to be displayed on the same screen.
- Loop device can be set up to be temporarily isolated.
- Individual loop module test feature to save time on panel test.
- On-board Self-test feature for simulating alarm output.
- Easy system programming through PC to panel.
- Events log can store up to 2030 events.
- Specification Optional thermal printer that can printout complete panel status.

Addressable Detectors

Characteristics

- Latching function helps to identify alarm device clearly and quickly.
- Address coding by dip switch makes the job easier.
- Magnetic test feature makes maintenance easy and simple.
- Non-loosening screws on base terminal for easy installation.
- Detector is made of high endurance, solid and colorfast Fire-proof plastic.
- Detector has passed strict EMC test, which greatly eliminates false alarms caused by interference from nearby sources.
- Dual LEDs for 360-degree visibility.

Specifications

Model	QA16		
Power	220V AC 50/60Hz *Others also available		
Battery Capacity	24V DC 4Ah		
Charging Voltage, Current	26V DC 100~400mA *With auto adjustment function		
Zone Voltage, Current	24V DC short circuit under 5V 30mA		
System Capacity	250 devices/1 loop *Expandable for site requirement		
Exterior Resistance	Round-trip under 40Ω		
Transmitting Method	Digital series transmitting		
Accumulation Time	0~40 seconds *Other options available		
Main Sound	85dB @1M		
Material	1.6mm steel plate		
Color	Pearl gray		
Dimensions (mm) H x W x D	1~4 loop: 400 x 500 x 130 5~8 loop: 600 x 500 x 150		

Model	QA01 QA05		QA06		
Address Coding		Binary			
Alarm Current		DC24V 6mA			
Standby Current		DC24V 850μA			
Sensitivity Setting	Comply to EN54				
Ambient Temperature	0°C ~ +50°C				
Thermal Setting	N/A 58°C 58°C		58°C		
Dimensions(mm)	102(Dia.) x 48(H)	102(Dia.) x 48(H) 102(Dia.) x 54(H)			
Weight	130g	130g	115g		
Material	Fire-proof plastic				
Color	White				

QA Series | Addressable Fire Alarm Systems










QA Series Addressable Fire Alarm System Configuration



Module Series

Characteristics

- Low power consumption in monitoring mode, high stability.
- Easy installation, either single module installation or several modules installed on a special mounting bar. Implanted type gang box is available to suit the decoration design.
- The Module is designed with separate input and output contacts to decrease the difficulty of moving external wiring.
- Control Module QA17-B is designed to control input & output for all kinds of systems. (fire alarm, smoke evacuation, sprinkler, foam, winding door...etc.)
- Output module QA17-A can directly connect with power source. The output voltage from N.O. & N.C. will be the same as input voltage.
- Monitor module QA17-K is designed to monitor security condition, such as water supply, pump action ...etc.

Specifications

Model	QA17-K	QA17-B	QA17-A	QA17-H
Type	Monitor Module	Control Module	Output Module	Isolator Module
Purpose	Confirmation of external	Input & Output for all	Supply higher current such	Isolate from control unit
ruipose	signal	systems	as evacuation	when external fault
System Connected	Receive activation signal from external device	Series with conventional detector	Series with QA17-B	Series with all system zone
Input Source	Activation signal	Loop signal	24VDC / 110VAC / 220VAC	Zone short circuit
Output Contacts/Load	N/A	1 in 2 out COM. N.O. N.C. 1.5A @30V DC	COM. N.O. N.C. 4A @30VDC, 2.5A @ 250VAC	N/A
EOL Resistor	10kΩ	10kΩ	N/A	N/A
Address Coding	Binary	Binary	N/A	N/A
Ambient Temp.		0°C ~	+50°C	
Material Fire-proof plastic				
Color	Green			
Dimensions (mm) H x W x D	55 x 28 x 16 60 x 76 x 31			

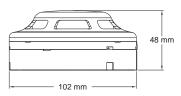
Addressable Manual Call Points

Madal	0410	OA0017	
Model	QA19 QA0817		
Purpose	Signal will direc	tly sent to panel	
System Connected	Control p	anel zone	
Input Source	Zone	signal	
Output Contacts/Load	N.	/A	
EOL Resistor	10	kΩ	
Address Coding	Binary		
Operating Voltage	16 ~ 32V DC		
Alarm Current	6mA		
Quiescent Current	650 ~ 850µA		
Ambient Temperature	mperature 0°C ~ +50°C		
Material	Fire-proof plastic		
Color	Red		
Dimensions(mm)	140(Dia.) x 45(H) 87.5(H) x 87.5(W) x 54(D)		
Remarks	- Protection Cover is optional		



- The standard detector is 2-wire or 3-wire. For 4-wire type just add one relay output module on 3-wire base. Simple and easy module placement enables wider application and flexible stock control.
- Detector is made of high endurance, solid and colorfast Fire-proof plastic.
- Non-loosening screws on base terminal for easy installation.
- Detector has passed strict EMC test, which greatly eliminates false alarms caused by interference from nearby sources.
- Dual LEDs for 360-degree visibility. Bi-color LED, Stand-by Status: Green; Alarm Status: Red.





Specifications

Model	Q01-2	Q01-3	Q01-4	
Alarm Contact	N/A	N/A	0.8A @30V DC 0.4A @125V AC	
Voltage Range		12 ~ 30V DC		
Alarm Current @24V DC 470Ω	40mA	40mA	45mA	
Standby Current	25 ~ 75μA			
Sensitivity Setting	Comply to EN54			
Ambient Temperature	-10°C ~ +55°C			
Material		Fire-proof plastic		
Dimensions	102mm(Dia.) x 48mm(H)	
Weight	130g	130g	145g	
Color	White			

Effective alert area

Building Height	Area Covered
Under 4M	150 M ²
4 ~ 20M	75 M ²

Order information

Q01-2	2-wire
Q01-3	3-wire with remote indicator output
Q01-4	4-wire with relay output

EN54 (LPCB) (E







- The standard detector is 2-wire or 3-wire. For 4-wire type just add one relay output module on 3-wire base. Simple and easy module placement enables wider application and flexible stock control.
- Detector is made of high endurance, solid and colorfast Fire-proof plastic.
- Non-loosening screws on base terminal for easy installation.
- Detector has passed strict EMC test, which greatly eliminates false alarms caused by interference from nearby sources.
- Dual LEDs for 360-degree visibility. Bi-color LED, Stand-by Status: Green; Alarm Status: Red.

Specifications

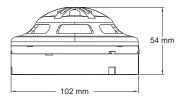
Model	Q05-2	O05-3	O05-4
Model	Q03-2	Q05-5	Q03-4
Alarm Contact	N/A	N/A	0.8A @30V DC 0.4A @125V AC
Voltage Range		12 ~ 30V DC	
Alarm Current @24V DC 470Ω	40mA	40mA	45mA
Standby Current	35 ~ 85μA		
Sensitivity Setting	Comply to EN54		
Thermal Setting	58°C		
Ambient Temperature	-10°C ~ +55°C		
Material	Fire-proof plastic		
Dimensions	102mm(Dia.) x 54mm(H)		
Weight	130g 130g		145g
Color		White	

Effective alert area

Building Height	Area Covered
Under 4M	150 M ²
4 ~ 20M	75 M ²

Q05	-2	2-wire
Q05	-3	3-wire with remote indicator output
Q05	-4	4-wire with relay output







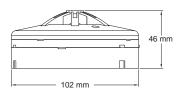






- The standard detector is 2-wire or 3-wire. For 4-wire type just add one relay output module on 3-wire base. Simple and easy module placement enables wider application and flexible stock control.
- Detector is made of high endurance, solid and colorfast Fire-proof plastic.
- Non-loosening screws on base terminal for easy installation.
- Detector has passed strict EMC test, which greatly eliminates false alarms caused by interference from nearby sources.
- Dual LEDs for 360-degree visibility. Bi-color LED, Stand-by Status: Green; Alarm Status: Red.











Specifications

Model	Q06-2	Q06-3	Q06-4
Alarm Contact	N/A	N/A	0.8A @30V DC 0.4A @125V AC
Voltage Range		12 ~ 30V DC	1
Alarm Current @24V DC 470Ω	40mA	40mA	45mA
Standby Current	20 ~ 95μA		
Thermal Setting		58°C	
Ambient Temperature		-10°C ~ +55°C	
Material		Fire-proof plastic	
Dimensions		102mm(Dia.) x 46mm(H)
Weight	115g	115g	130g
Color		White	

Effective alert area

Construction/Height	Under 4M	4M ~ 8M
Fire-proof Building	90 M ²	45 M ²
Ordinary Building	50 M ²	30 M ²

Q06-2	2-wire	
Q06-3	3-wire with remote indicator output	
Q06-4	4-wire with relay output	



- Contacts material is highly acid-resistant and rust-resistant.
- Twin-color LED display enables viewer to easily identify the current status of detector.
- Detector is made of high endurance, solid and colorfast Fire-proof plastic.
- The standard detector is 2-wire or 3-wire. For 4-wire type just add one relay output module on 3-wire base. Simple and easy module placement enables wider application and flexible stock control.
- Non-loosening screws on base terminal for easy installation.
- Detector has passed strict EMC test, which greatly eliminates false alarms caused by interference from nearby sources.

Specifications

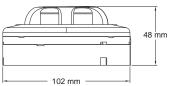
Model	AH-0621-2	AH-0621-3	AH-0621-4
Alarm Contact	N/A	N/A	0.8A @30V DC 0.4A @125V AC
Voltage Range	12 ~ 30V DC		
Alarm Current @24V DC 470Ω	40mA	40mA	45mA
Standby Current	140μΑ		
Sensitivity Setting	Comply to UL 268		
Ambient Temperature	0°C ~ +37.8°C		
Material	Fire-proof plastic		
Dimensions	102mm(Dia.) x 48mm(H)		
Weight	130g 130g 145g		145g
Color	White		

Effective alert area

Building Height	Area Covered
Under 4M	150 M ²
4 ~ 20M	75 M ²

AH-0	0621-2	2-wire
AH-0	0621-3	3-wire with remote indicator output
AH-0	0621-4	4-wire with relay output











- Magnetic test feature makes maintenance easy and simple.
- Dual LEDs for 360-degree visibility.
- The standard detector is 2-wire or 3-wire. For 4-wire type just add one relay output module on 3-wire base. Simple and easy module placement enables wider application and flexible stock control.
- Detector is made of high endurance, solid and colorfast Fire-proof plastic.
- Non-loosening screws on base terminal for easy installation.
- Detector has passed strict EMC test, which greatly eliminates false alarms caused by interference from nearby sources.

Specifications

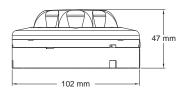
Model	8011-2	8011-3	8011-4
Alarm Contact	N/A	N/A	0.8A @30V DC 0.4A @125V AC
Voltage Range	12 ~ 30V DC		
Alarm Current @24V DC 470Ω	40mA	40mA	45mA
Standby Current	25 ~ 75μA		
Sensitivity Setting	Comply to EN54		
Ambient Temperature	-10°C ~ +55°C		
Material	Fire-proof plastic		
Dimensions	102mm(Dia.) x 47mm(H)		
Weight	130g	130g	145g
Color	White		

Effective alert area

Building Height	Area Covered
Under 4M	$150 \mathrm{M}^2$
4 ~ 20M	$75 \mathrm{M}^2$

8011-2	2-wire
8011-3	3-wire with remote indicator output
8011-4	4-wire with relay output
8011-2M	2-wire + magnetic test feature
8011-3M	3-wire with remote indicator output + magnetic test feature
8011-4M	4-wire with relay output + magnetic test feature









- Magnetic test feature makes maintenance easy and simple.
- Twin-color LED display enables viewer to easily identify the current status of detector.
- The standard detector is 2-wire or 3-wire. For 4-wire type just add one relay output module on 3-wire base. Simple and easy module placement enables wider application and flexible stock control.
- Detector is made of high endurance, solid and colorfast Fire-proof plastic.
- Non-loosening screws on base terminal for easy installation.
- Detector has passed strict EMC test, which greatly eliminates false alarms caused by interference from nearby sources.

Specifications

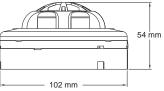
Model	AH-0715-2	AH-0715-3	AH-0715-4
Alarm Contact	N/A	N/A	0.8A @30V DC 0.4A @125V AC
Voltage Range	12 ~ 30V DC		
Alarm Current @24V DC 470Ω	40mA	40mA	45mA
Standby Current	35 ~ 85μA		
Sensitivity Setting	Comply to EN54		
Thermal Setting	58°C		
Ambient Temperature	-10°C ~ +55°C		
Material	Fire-proof plastic		
Dimensions	102mm(Dia.) x 54mm(H)		
Weight	130g	130g	145g
Color	White		

Effective alert area

Building Height	Area Covered
Under 4M	150 M ²
4 ~ 20M	75 M ²

AH-0715-2	2-wire
AH-0715-3	3-wire with remote indicator output
AH-0715-4	4-wire with relay output
AH-0715-2M	2-wire + magnetic test feature
AH-0715-3M	3-wire with remote indicator output + magnetic test feature
AH-0715-4M	4-wire with relay output + magnetic test feature









- Magnetic test feature makes maintenance easy and simple.
- The standard detector is 2-wire or 3-wire. For 4-wire type just add one relay output module on 3-wire base. Simple and easy module placement enables wider application and flexible stock control.
- Detector is made of high endurance, solid and colorfast Fire-proof plastic.
- Non-loosening screws on base terminal for easy installation.
- Detector has passed strict EMC test, which greatly eliminates false alarms caused by interference from nearby sources.
- Dual LEDs for 360-degree visibility.

Specifications

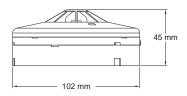
Specification 5				
Model	8016-2	8016-3	8016-4	
Alarm Contact	N/A	N/A	0.8A @30V DC	
Alaim Contact		IV/A	0.4A @125V AC	
Voltage Range	12 ~ 30V DC			
Alarm Current	40mA	40mA	45mA	
@24V DC 470Ω	40IIIA	40IIIA	43IIIA	
Standby Current	20 ~ 90μΑ			
Thermal Setting	58°C			
Ambient Temperature	-10°C ~ +55°C			
Material	Fire-proof plastic			
Dimensions	102mm(Dia.) x 45mm(H)			
Weight	115g	115g	130g	
Color	White			

Effective alert area

Construction/Height	Under 4M	4 ~ 8M
Fire-proof Building	90 M ²	45 M ²
Ordinary Building	50 M ²	30 M ²

8016-2	2-wire
8016-3	3-wire with remote indicator output
8016-4	4-wire with relay output
8016-2M	2-wire + magnetic test feature
8016-3M	3-wire with remote indicator output + magnetic test feature
8016-4M	4-wire with relay output + magnetic test feature









- Detector is made of high endurance, solid and colorfast Fire-proof plastic.
- Non-loosening screws on base terminal for easy installation.
- The unit is completely sealed; its function is not affected by humidity, dust or insects.
- This detector has passed strict quality control and repetitive testing, hence its quality is stable and highly reliable.

Specifications

Model	AH-0933
Туре	2-wire
Voltage Range	12 ~ 30V DC
Alarm Current @24V DC 470Ω	40mA
Alarm Temperature	Comply to EN54
Ambient Temperature	0°C ~ +55°C
Material	Fire-proof plastic
Dimensions	102mm(Dia.) x 46mm(H)
Weight	About 130g
Color	White

Construction/Height	Under 4M	4M ~ 8M
Fire-proof Building	90 M ²	45 M ²
Ordinary Building	50 M ²	30 M ²

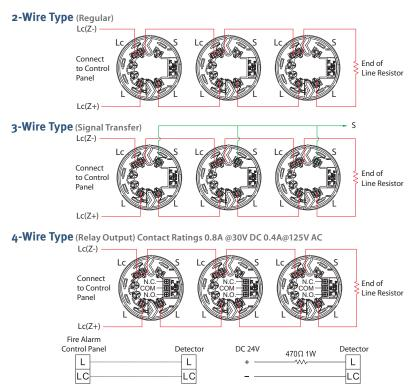


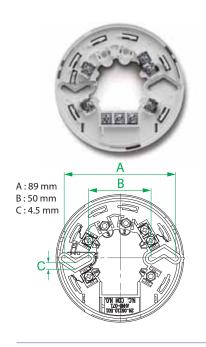




Design Characteristics

- The standard detector is 2-wire or 3-wire. For 4-wire type just add one relay output module on 3-wire base. Simple and easy module placement enables wider application and flexible stock control.
- Major advantage of using the compatible mounting base is to avoid wasting time selecting proper detectors for various purposes and be able to install the base quickly and continuously. Afterwards, just plug-in proper detector head to complete the project.
- Applies to model nos. Qo1, Qo5, Qo6, AH-0621, 8011, AH-0715, 8016 and AH-0933.











Model	Feature, Application
AHMB-071-2	2-wire Apply to fire alarm control panel
AHMB-071-3	3-wire Auxiliary for remote indicating lamp
AHMB-071-4	4-wire 12 ~ 24VDC, optional one set of relay output. Apply to security systemetc.
06MB	Implanted-Type Applies to 2-wire, 3-wire, 4-wire.



- Used widely in fire alarm systems or security systems.
- High accuracy IR diode sensor to detect the ambient smoke level more effectively.
- Several power regulators on PCB to stabilize the operation of detectors.
- New design on minified chamber makes so easy for maintenance.

Wiring Diagram

NQ12S / NQ12BS

Relay output: Contact Ratings 0.8A@30VDC 0.4A@125VAC

(Refer to Security System Application)

NQ12BPS Alarm output :

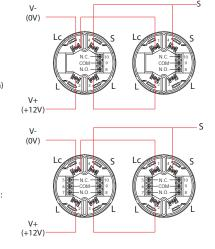
Normal Status: 8 & 9 open circuit 9 & 10 short circuit

Alarm Status : 8 & 9 short circuit 9 & 10 open circuit

Disconnection or Power-off Warning : Normal Status : 5 & 6 open circuit 6 & 7 short circuit

Fault Status : 5 & 6 short circuit

6 & 7 open circuit

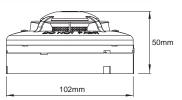


Specifications

Model	NQ12S	NQ12BS	NQ12BPS
Voltage Range		12V DC	
Standby Current	20uA (pulsing curr	ent under 450 uA)	15mA
Alarm Current @12V DC	15mA	20mA	30mA
Sensitivity Setting		Comply to UL 268	
Sound	85dB/3M		
Ambient Temperature	-10°C ~ +55°C		
Material	Fire-proof plastic		
Dimensions	102mm(Dia.) x 50mm(H)		
Color	White		
Weight	135g	140g	155g

NQ12S	+ Relay Output
NQ12BS	+ Buzzer + Relay Output
NQ12BPS	+ Buzzer + Power off & Wire Disconnection Warning + Relay Output







AH-031 Series

Multi-purpose Resettable Type

This unit has designed for relay output feature with optional individual power source and it has been used widely in the current market. This resettable detector is not only use as a fire alarm system but will also supervise input power via an optional relay output for power breakdown or wire break. Fault relay contact will open when power breakdown occur and fire alarm signal will transmitted to connected system or computer terminal when detector is activated. When the alarm signal is absent the detector will automatically return to standby status. Optional built-in buzzer can sound a warning at the first sign of fire. This detector is currently used quite often in security systems and is also promoted for use in communications, banking, shipping or the art business.

AH-0311 Multi-Purpose Smoke Detector AH-0315 Multi-Purpose Smoke and Heat Detector AH-0316 Multi-Purpose Combination Heat Detector

Characteristics

- Special chamber design has greatly decreased dust levels and improved detection accuracy.
- Dual LEDs for 360-degree visibility.
- Advanced technology enables this detector to increase its precision in fire detection, improve signals to avoid noise interference and thus reduce unwanted false alarm.
- Low current consumption that allows more detectors to be used with each control panel.
- Dual contacts on the base which enhance the connecting stability between sensor and base.
- All bases are fitted with a shorting spring to permit maintenance without disconnecting when removing the detector head.





Specifications

Model	AH-0311-2	AH-0311-3	AH-0311-4
Voltage Range	12 ~ 30V DC		
Standby Current		35μΑ	
Alarm Current @24V DC 470Ω	40mA	30mA	40mA
Sensitivity Setting	Comply to EN54		
Ambient Temperature	-10°C ~ +55°C		
Material	Fire-proof plastic		
Dimensions	102mm(Dia.) x 49mm(H)		
Weight	155g	157g	165g
Color	White		

Order information

AH-0311-2	2-wire
AH-0311-3	3-wire with remote indicator output
AH-0311-4	4-wire with relay output

Specifications (Resettable)

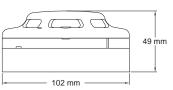
Model	AH-0311-S	AH-0311-BS	AH-0311-BPS
Alarm Current	15mA	50mA	80mA
Standby Current	115μΑ	115μΑ	15mA
Voltage Range	12V DC	12V DC	12V DC
Weight	168g	170g	170g

Order information (Resettable)

AH-0311-S	+ Relay Output
AH-0311-BS	+ Buzzer + Relay Output
AH-0311-BPS	+ Buzzer + Power off & Wire Disconnection Warning + Relay Output

Building Height	Area Covered
Under 4M	150 M ²
4 ~ 20M	75 M^2











Model	AH-0315-2	AH-0315-3	AH-0315-4
Voltage Range	12 ~ 30V DC		
Standby Current	55µA		
Alarm Current @24V DC 470Ω	40mA 30mA 40mA		40mA
Sensitivity Setting	Comply to EN54		
Thermal Setting	58°C		
Response Grade	Comply to EN54, Grade 1		
Ambient Temperature	-10°C ~ +55°C		
Material	Fire-proof plastic		
Dimensions	102mm(Dia.) x 58mm(H)		
Weight	155g 157g 165g		165g
Color	White		

Order information

AH-0315-2	2-wire
AH-0315-3	3-wire with remote indicator output
AH-0315-4	4-wire with relay output


Specifications (Resettable)

Model	AH-0315-S	AH-0315-BS	AH-0315-BPS
Alarm Current	25mA	65mA	80mA
Standby Current	125μΑ	125μΑ	15mA
Voltage Range	12V DC	12V DC	12V DC
Weight	164g	166g	171g

Order informations (Resettable)

AH-0315-S	+ Relay Output
AH-0315-BS	+ Buzzer + Relay Output
AH-0315-BPS	+ Buzzer + Power off & Wire Disconnection Warning + Relay Output

Building Height	Area Covered
Under 4M	150 M ²
4 ~ 20M	75 M ²











Specifications

Model	AH-0316-2	AH-0316-3	AH-0316-4
Voltage Range	12 ~ 30V DC		
Standby Current	45µA		
Alarm Current @24V DC 470Ω	30mA 35mA 40mA		
Thermal Setting	58℃		
Response Grade	Comply to EN54, Grade 1		
Ambient Temperature	-10°C ~ +55°C		
Material	Fire-proof plastic		
Dimensions	102mm(Dia.) x 58mm(H)		
Weight	145g 147g 160g		
Color	White		

Order information

AH-0316-2	2-wire	
AH-0316-3	3-wire with remote indicator output	
AH-0316-4	4-wire with relay output	

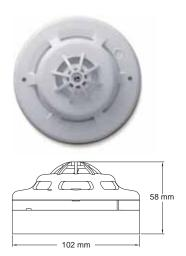
Specifications (Resettable)

Model	AH-0316-S
Alarm Current	35mA
Standby Current	30μΑ
Voltage Range	12V DC
Weight	157g

Order information (Resettable)

AH-0316-S	+ Relay Output
\(\bar{\pi} \bar{\pi} \b	T Nelay Output

Construction/Height	Under 4M	4M ~ 8M
Fire-proof Building	90 M ²	45 M ²
Ordinary Building	50 M ²	30 M ²







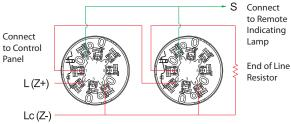


Design Characteristics

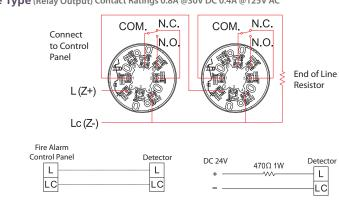
The detector base is designed for use on all AH-031 series fire detection devices. It has a built-in shorting spring for use when the detector head is removed, which will prevent an open circuit fault condition at control panel during maintenance.

• Applies to model nos. AH-0311, AH-0315, and AH-0316.





4-Wire Type (Relay Output) Contact Ratings 0.8A @30V DC 0.4A @125V AC





Resettable

Alarm Output: Normal Status 5 & 7 short circuit

6 & 7 open circuit Alarm Status 6 & 7 short circuit 5 & 7 open circuit

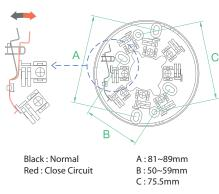


Disconnection or Power-off Warning: Normal Status 7 & 8 short circuit Fault Status 7 & 8 open circuit

Contact Ratings 0.8A @ 30V DC 0.4A @ 125V AC



Diagram



EN54 (LPCB) (E







- Multi-purpose Design: when there is smoke or heat during pre-fire period, field situation will vary due to different environments. This combination design is to ensure that the pre-fire confirmation will not be affected by varying environments.
- Smoke gate has a special design to obscure the strong light effectively and allow smoke to come in easily. Water vapor will not gather on the insect guard screen to cause a false alarm.
- Features an accumulated water discharger to eliminate leakage of water from the water pipes or ceiling which may leak into the detector and cause a false alarm.
- This detector has passed strict quality control and repetitive testing, hence its quality is stable and highly reliable.

Specifications

Model	AH-9315			
Type	2-wire	3-wire	4-wire	
Alarm Contact	N/A	N/A	0.8A @30V DC 0.4A @125V AC	
Voltage Range		12 ~ 30V DC		
Alarm Current @24V DC 470Ω	35mA 35mA 30mA			
Standby Current	20 ~ 30μA (Loop response under 75μA)			
Sensitivity Setting	Comply to EN54			
Thermal Setting	55℃			
Ambient Temperature	-10°C ~ +55°C			
Material	Fire-proof plastic			
Dimensions	111mm(Dia.) x 50mm(H)			
Weight	About 170g			
Color	White			

Building Height	Area Covered
Under 4M	150 M ²
4 ~ 20M	75 M ²

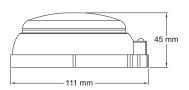






- Heat-sensing diaphragm can operate for unlimited number of times and is not affected by room temperature. The conducting parts use gold coating to avoid oxidation.
- Uses alloy air equalizer to avoid humidity and stabilize the ventilation function. Alloy itself has many micro-holes that can expel non-fire heat to avoid false alarms.
- The unit is completely sealed; its function is not affected by humidity, dust or insects.
- This detector has passed strict quality control through automatic repetitive testing and been calibrated automatically under stable temperature and humidity conditions. Thus, quality and reliability are consistent from the first detector produced to millionth.





CE

Specifications

Model	AHR-871		
Туре	2-wire	3-wire	4-wire
Alarm Contact	N/A	N/A	0.8A @30V DC 0.4A @125V AC
Voltage Range		12 ~ 30V DC	
Alarm Current @24V DC 470Ω	40mA	40mA	35mA
Alarm Temperature	Comply to EN54		
Ambient Temperature	0°C ~ +55°C		
Material	Fire-proof plastic		
Dimensions	111mm(Dia.) x 45mm(H)		
Weight	About 130g		
Color	White		

Construction/Height	Under 4M	4M ~ 8M
Fire-proof Building	90 M ²	45 M ²
Ordinary Building	50 M ²	30 M ²



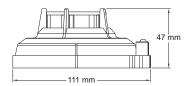
- •This detector operates on the temperature differential sensing principle, with a UL approved sensor making mechanical contact. It is made of high quality material, providing excellent contact despite any environmental interference.
- •This detector is suitable for locations with high temperatures differentials, such as places (kitchen, restaurant and boiler house) where there is constant use of heat.
- •This detector has passed strict quality control and repetitive testing; hence its quality is durable and highly reliable.
- •Through its professional design, the heat collector can accelerate its response rate after being heated, and has a protective device to avoid accidental response caused by distortion, bumping and dropping in order to increase the reliable product.
- •The unit is completely sealed; its function is not affected by humidity, dust or insects.

Specifications

Model	AH-9920		
Туре	2-wire	3-wire	4-wire
Alarm Contact	N/A	N/A	0.8A @30V DC 0.4A @125V AC
Thermal Setting	-	70°C or other selectior	ns
Voltage Range		12 ~ 30V DC	
Alarm Current @24V DC 470Ω	40mA	40mA	30mA
Alarm Temperature	Comply to EN54		
Ambient Temperature	-10°C ~ +55°C		
Material	Fire-proof plastic		
Dimensions	111mm(Dia.) x 47mm(H)		
Weight	About 100g		
Color	White		

Construction/Height	Under 4M	4M ~ 8M
Fire-proof Building	60 M ²	30 M ²
Ordinary Building	30 M ²	15 M ²









Description

The detector has wide-angle sensitivity that can reliably and quickly detect weak ultraviolet radiations emitted by flame. It will not react to room illuminations, infrared or other light sources unrelated to real fire.

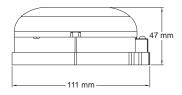
Applications

- Premises with higher ceilings: theater, gym, storage, gallery or warehouse, etc.
- Places where fires happen easily: places storing with combustible goods, gas stations, factory working places, machine rooms, etc.
- Ventilate places: open markets, station platforms, hotel lobbies, department stores, etc. (places that smoke and heat can not gather during early period of fire)
- Others: tunnels, computer rooms, etc.

Installation Instructions

- 1. Install at obstruction-free places.
- 2. Avoid installing near mercury lamps, halogen lamps and sterilization lamps.
- 3. Avoid installing within sensitive range of welding sparks and radiation.





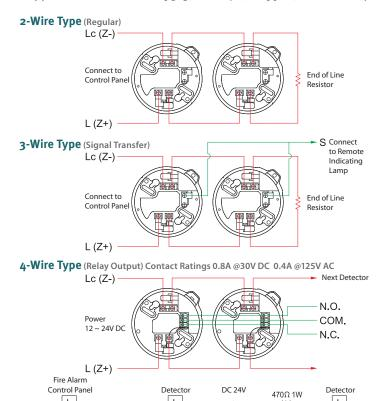
Model	AH-0014		
Type	2-wire	3-wire	4-wire
Alarm Contact	N/A	N/A	0.8A @30V DC 0.4A @125V AC
Voltage Range		12 ~ 30V DC	
Alarm Current @24V DC 470Ω	35mA	35mA	30mA
Standby Current	45μΑ		
Sensor Type	Ultraviolet		
Sensitivity Angle	120°		
Sensitivity Range	It can detect flame of 15mm at distance of 3m		
Ambient Temperature	-10°C ~ +55°C		
Material	Fire-proof plastic		
Dimensions	111mm(Dia.) x 47mm(H)		
Weight	About 170g		
Color	White		





Design Characteristics

- Major advantage of using the compatible mounting base is to avoid wasting time selecting proper detectors for various purposes and be able to install the base quickly and continuously. Afterwards, just plug-in proper detector head to complete the project.
- Large 6" mounting base is basically designed to match the entire decoration design.
- Applies to model nos. AH-9315, AHR-871, AH-9920, and AH-0014.



L

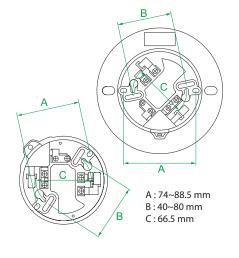
LC

Order information

Regular 4"			
Model	AHMB-L	AHMB-L3	AHMB-L4
Туре	2-wire	3-wire	4-wire
	Large 6"		
Model	AHMB-62	AHMB-63	AHMB-64
Туре	2-wire	3-wire	4-wire

L

LC



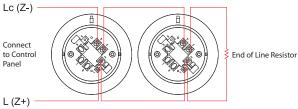




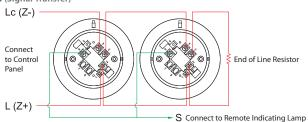
Design Characteristics

- This unique mounting base is set into the ceiling and it is designed to match a room's original decoration design and visual effect perfectly. Furthermore, it will make the entire decoration look even better.
- This base has an optional Power-off Warning feature to ensure that the system will operate normally.
- Applies to model nos. AH-9315, AHR-871, AH-9920 and AH-0014.

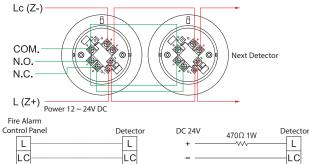
2-Wire Type (Regular) Lc (Z-) -



3-Wire Type (Signal Transfer)

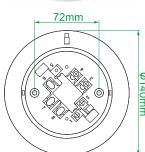


4-Wire Type (Relay Output) Contact Ratings 0.8A @30V DC 0.4A @125V AC



Oraci iiiio	Order information		
Model	Features, Application		
AHMB-2	2-wire Apply to fire alarm control panel.		
AHMB-3	3-wire Auxiliary for remote indicating lamp.		
AHMB-4 4-wire 12~24VDC, optional one set of relay output. Apply to securi			
AHIVID-4	systemetc.		







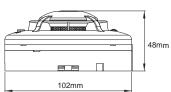
- New design on minified chamber makes so easy for maintenance.
- High luminous LED for light guiding design.
- Detector has passed strict EMC test, which greatly eliminates false alarms caused by interference from nearby sources.
- Simple test method: Press test button to hear the alarm sound and confirm the unit is in normal condition.
- Easy installation: Install directly to proper location without any wiring.
- It is equipped with 9VDC battery, and optional 100~240VAC power plug is available.
- Optional relay output : COM. NO. NC.
- Optional series connection wiring can co-activate up to 20 detectors.

Specifications

Model	NQ9S	
Power	9V battery	
Sensitivity Setting	Comply to EN14604	
	Standby: flash every 45 seconds	
Indicator	Alarm: flash and beep continuously	
	Battery abnormal: beeps and flash intermittently	
Sound	90dB / M and above	
Ambient Temperature	-10°C ~ +55°C	
Material	Fire-proof plastic	
Dimensions 102mm(Dia.) x 48mm(H)		
Weight	About 165g	
Color White		
	Type 1 : 9V battery	
Optional Function	Type 2 : includes signal transfer COM. N.O. N.C.	
	Type 3: Type 2 + Type 4	
	Type 4 : build-in 110VAC or 220VAC plug	

Building Height	Area Covered
Under 4M	150 M ²
4 ~ 20M	75 M ²







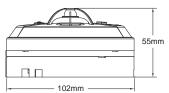






- Detector has passed strict quality control and repetitive testing; hence its quality is durable and highly reliable.
- Simple test method: Press test button to hear the alarm sound and confirm the unit is in normal condition.
- Easy installation: Install directly to proper location without any wiring.
- \bullet It is equipped with 9VDC battery, and optional 100~240VAC power plug is available.
- Optional relay output : COM. NO. NC.
- Optional series connection wiring can co-activate up to 20 detectors.





Specifications

Model	NQ9F
Power	9V battery
Thermal Setting	70°C
	Standby: flash every 40 seconds
Indicator	Alarm: flash and beep continuously
	Battery abnormal: beeps and flash intermittently
Sound	90dB / M and above
Ambient Temperature	-10°C ~ +55°C
Material	Fire-proof plastic
Dimensions	102mm(Dia.) x 55mm(H)
Weight	About 150g
Color	White
	Type 1 : 9V battery
Optional Eupstion	Type 2 : includes signal transfer COM. N.O. N.C.
Optional Function	Type 3: Type 2 + Type 4
	Type 4: build-in 110VAC or 220VAC plug

Effective alert area

Construction/Height	Under 4M	4M ~ 8M
Fire-proof Building	60 M ²	30 M ²
Ordinary Building	30 M ²	15 M ²

ϵ



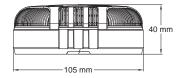
- The QA31 features advanced photoelectric technology for precise detection. When smoke is detected or the manual test button is pressed, the buzzer sounds and LED flash.
- •Low-Battery Warning: Unit beeps and LED flash intermittently to indicate battery needs replacing.
- •Simple test method: Press test button to hear the alarm sound and confirm the unit is in normal condition.
- Easy installation: Install directly to proper location without any wiring.
- •It is equipped with 9VDC battery, and optional 110VAC or 220VAC power plug is available.
- •Optional relay output : COM. NO. NC.
- •Optional series connection wiring can co-activate up to 15 detectors.

Specifications

Model	QA31	
Power	9V battery	
Sensitivity Setting	Comply to EN14604	
	Standby: flash every 40 seconds	
Indicator	Alarm: flash and beep continuously	
	Battery abnormal: beeps and flash intermittently	
Sound	90dB / M and above	
Ambient Temperature	-10°C ~ +55°C	
Material	Fire-proof plastic	
Dimensions	105mm(Dia.) x 40mm(H)	
Weight	About 150g	
Color	White	
	Type 1 : 9V battery	
Ontional Function	Type 2 : includes signal transfer COM. N.O. N.C.	
Optional Function	Type 3 : build-in 110VAC or 220VAC plug	
	Type 4 : Type 2 + Type 3	

Building Height	Area Covered
Under 4M	150 M ²
4 ~ 20M	75 M ²





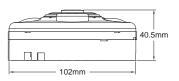




- The AH-0822 features advanced technology, high accurate detection, low power-consumption and fast reaction time. It can detect natural gas and propane gas. Built-in buzzer and LED indicator alert by sounding and flashing.
- •Sounding and flashing in alarm status; the green LED is lit during monitoring and the red LED flashes in alarm status.
- •Dual power input: 12VDC and 24VDC operation in the same unit. No adjustment is required.
- •Optional 110VAC or 220VAC adaptor is available.

Model	AH-0822			
Approval	UL		CE	
Power Source	24V DC	12V DC	24V DC	12V DC
Standby Current	25~30mA	40~45mA	35~40mA	65~70mA
Alarm Current	40~70mA	50~75mA	75~90mA	90~105mA
Warm-up Period	5~8 minutes		about 35	seconds
Sensitivity	0.021 ~ 0.300% (Propane) 0.050 ~ 0.714% (Methane)		0.050 ~	0.300%
Alarm Sound	85dB/3M and above		90dB/M a	nd above
Detection Type	Natural Gas & Propane Gas			
Ambient Temperature	-10°C ~ +55°C			
Dimensions	102 mm (Dia.) x 40.5 mm(H)			
Weight	About 130g			









- Red LED with current limiting resistor.
- Three different resistance selectable (270, 470, 680 ohm).
- Choice of red, yellow, blue or green finish also available for custom-made.
- Clear protection cover is also available (optional).

Specifications

Model	AH-0817	
Operating Contact	6A 125/250VAC	
Resistance	30mΩ	
Ambient Temperature	-25°C ~ +85°C	
Dimensions	87.5mm (H) x 87.5mm (W) x 54mm (D)	
Weight	About 145g	

Jumper Selections

Clean normally open contact - No LED possible

Blocking diode selected - No LED possible

Used for future application

270 ohm resistor selected - LED illuminates when the call point is activated

470 ohm resistor selected - LED illuminates when the call point is activated



680 ohm resistor sele call point is activated 680 ohm resistor selected - LED illuminates when the













- Available in flush or surface mounted models.
- Plastic film on glass.
- Test key inserted from bottom.
- Suitable for the majority of conventional fire alarm system.
- Clear protection cover is also available (optional).
- Choice of red, yellow, blue or green finish also available for custom-made.

Specifications

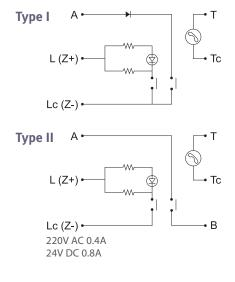
Model	AH-0217	
Operating Contact	6A 125/250VAC	
Resistance	30mΩ	
Ambient Temperature	-25°C ~ +85°C	
Dimensions	88mm(H) x 88mm(W) x 52mm(D)	
Weight	About 165g	



CE listed



- Emergency press alarm, immediately activates fire alarm signal.
- Indicator light above fire alarm push-button confirms the alarm signal transfer.
- There are a phone jack and reset button behind the cover cap.
- Type I is simultaneous dual loop, Type II is simultaneous dual signal transfer (refer to diagram below)
- Optional base is available.



AH-9717	
24V DC 30mA	
Max. 30V DC 500mA	
Phone jack, confirmation LED, reset button.	
Fire-proof plastic	
140mm(Dia.) x 45mm(H)	
About 160g	





General

This electronic sounder is designed for use with fire alarm systems, security systems and industrial signaling systems. Combined sounder and beacon provides an audio-visual warning which is suitable for places where high sound output and visual indication is required.

Characteristics

- 32 signal tones selectable by Dip switch.
- High sound output with low current consumption.
- •High efficiency lens for maximum light output.
- •Volume Control as standard.
- •Two sets of IN and OUT terminals, easy for installation.

Specifications

Model	AH-03127-S	AH-03127-BS	
Voltage	24V DC		
Current Consumption 24V DC (tone 3)	14.5mA		
Sound Output 24V DC dB (A) at 1 meter	Max. 114		
Volume Control	0 to -20dB adjustment		
Ingress Protection	IP44		
Ambient Temperature	-25°C ~ +80°C		
Material	ABS plastic		
Dimensions	92.5mm(Dia.) x 94mm(H)	92.5mm(Dia.) x 110mm(H)	
Weight	254g	278g	

AH-03127-S	Electronic Sounder
AH-03127-BS	Electronic Sounder and Beacon





- Bell with plastic base, total insulation from electricity and easy installation.
- Motor energized, low power consumption, long operating life.
- Bell shell is made of steel plate, so it will sound loud and clear.
- 12VDC bells are also available.

Model	NQ618	NQ418	
Dimensions	ø6" (152mm) x 58mm (H)	ø4" (100mm) x 52mm (H)	
Voltage	24V DC		
Current	28mA		
Sound Output	90dB @1M		
Material	Steel Plate		
Base Plate	ABS plastic		
Weight	About 810g	About 375g	





AH-0218 Fire Alarm Bell 6"

- High efficiency low current consumption on 24VDC motorized bells.
- Terminals will accept 2.5mm cables.
- Simple installation via multi-fixing base plate for all types of location.
- Fitted with two series diodes for fault monitoring.
- Option of customized discs printed with company name and logo.
- 12VDC bells are also available.

AH-9719 Fire Indicating Lamp

- Uses white bulb (or low current LED) and installed inside the red lamp cover.
- When lit, it is clear visible within 10 meters.

Specifications

Model	AH-0218	
Dimensions	ø6" (152mm) x 56mm(H)	
Voltage	24V DC	
Current	25mA	
Sound Output	93dB @1M	
Movement	Motor, Pinion and striker	
Movement Features	DC Motor, acetal gear wheel, steel striker	
Gong	Steel, secured with phillips screw	
Base Plate	Molded black polycarbonate	
Material	Steel plate	
Weight	About 850g	

Specifications

Model	AH-9719	
Dimensions	90mm(Dia.) x 70mm(H)	
Consumption Current	24V DC 60mA / LED 20mA	
Bulb	30V/2W bulb or LED	
Lamp Cover	Fire-proof plastic	
Lamp Base	Fire-proof plastic	
Weight	About 70g	

AH-0218

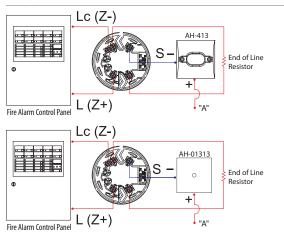




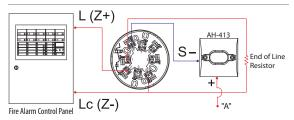


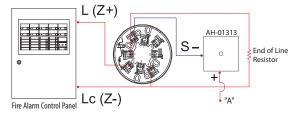


AHMB-071



AHMB-031





Contacts "A" to

- (1) Fire 24V AUX contacts
- (2) Fire Zone L(Z+)



Features

This unit is designed to ensure that alarm signal can be actually transmitted to all locations. Especially for a closed room, any fire inside can be indicate outside.

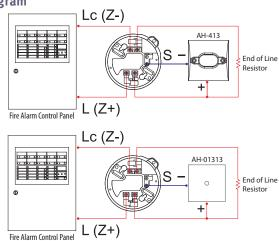
Characteristics

- Outstanding look from the design of art
- Low current consumption
- High intensity LED for quick identification
- Larger indicating lamp. (Model. AH-413)
- Applicable for 12VDC and 24VDC (Model. AH-413)
- Flash light is available for optional feature (Model. AH-413)

Specifications

Model	AH-413	AH-01313
Power Source	12/24V DC	24V DC
Alarm Current @24V DC	15mA	12mA
Standby Current	N/A	
Ambient Temperature	-10°C ~ +55°C	
Material	Fire-proof plastic	
Color	White surface/ Red LED	
Dimensions	85mm(H)x85mm(W)	70mm(H)x70mm(W)
	x23mm(D)	x15mm(D)
Weight	About 28g	About 32g

Wiring Diagram





- For testing heat and smoke detectors.
- Extension pole is very flexible. It has five sections and can expand from 1.44m to 5m.

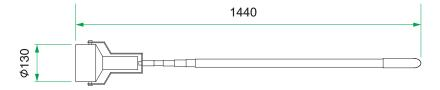
AH-03128 Detector Testing and Removal Device


- Removal device is designed for AH-031 series detector. (AH-0311, AH-0315 and AH-0316)
- The extension pole on the test vessel allows the user to easily reach the detector.
- The enclosed gas torch its temperature can be adjusted.
- The smoke detector tester can spray about 500 times.

AH-07128 Detector Testing Device

• Use with model nos. 8011, AH-0715, and 8016 with magnetic test feature.

Dimensions of Test Device AH-03128: mm





- Alarm verification up to 7 seconds for real fire confirmation and avoid false alarm from environment interference.
- Zone test mode to perform alarm and fault functional test.
- Each zone has a separate disable function.
- Fault indications for wire disconnection, unstable AC power, battery short circuit or disconnection and internal PCB unplug.
- 5-QA12 only up to 5 zones, QA12 could up to 80 zones.

Model	5-QA12	QA12	
Power	220V AC, 50/60Hz *Others also available		
Battery Capacity	24V/4Ah		
# of heat detectors connected	No limit *Except electronic-type		
# of smoke detectors connected	30/zone *Horing Lih manufactured		
End of Line Resistor	10kΩ *One per zone		
Material	1.2mm steel plate		
Color	Pearl gray *Others also available		
Dimensions (mm) H x W x D	320 x 250 x 100	10 zone: 450 x 330 x 130 20 zone: 550 x 330 x 130 30 zone: 680 x 380 x 150 40 / 50 zone: 950 x 420 x 150 60 ~ 80 zone: 1300 x 420 x 170	





- Removable front board for easy maintenance.
- Easy-to-clean front board is able to avoid dirt attached.
- High luminance and long life span LED.
- Build-in 24V power and battery charger.
- Compatible with most brands of conventional detectors.
- Independent visual & audible indication for zone open/short fault.
- Independent visual & audible indication for AC power & battery fault.
- Visual & audible indication for sounder short circuit fault.
- Buzzer silence with 3-mode operation feature.
- Accurate supervision circuit for battery.
- Short circuit = Alarm feature (selected by JUMPER applicable for manual call point w/o resistance) Model. QP112
- Day/Night Mode Selection. (Model. QP212, QP412)
- System will back to normal automatically after alarm status is released. (Model. QP212, QP412)
- Ground fault detection feature. (Model. QP212, QP412)
- Fault Output (NO. NC. COM), Alarm Output (NO. NC. COM.), Zone Output. (Model. QP212, QP412)
- 24V DC power output for external load (Model. QP412)
- Zone EOL resistor can be set from panel board (Model. QP412)



QP212



 ϵ

	1 zone	2 zone	4 zone	
Model	QP112	QP212	QP412	
Power	220V AC, 50/60Hz *Others also available			
Battery Capacity	24V /1.2Ah			
Max. Output Current	1 A	1.2 A	2.0 A	
# of heat detectors connected	No limit *Except electronic-type			
# of smoke detectors connected	20/zone *Horing Lih manufactured			
End of Line Resistor	4.7 kΩ			
Material	1.2mm steel plate			
Dimensions (H x W x D) mm	203 x 272 x 71			



- Model range from 1 to 32 zones.
- AC power supply has EMI (Electromagnetic Interference).
- Each zone has a separate disable function.
- Double sets of sounder contacts.
- Automatic telephone dialer feature.
- Long-term or temporary silencing feature.
- Protection against voltage spikes up to 2.5KV.
- Microprocessor-base design.
- Sounder short circuit or disconnection detection.
- Fire Alarm NO, NC, COM and Fault NO, NC, COM output contact points.
- Fire Relay Output contacts and Fault Relay Output contacts.
- Switch membrane provides longer service and is waterproof, dust resistant and easy to clean.





	32 Zone	8 Zone	4 Zone	
Model	AH-03312-32L	AH-03312-8L	AH-03312-4L	
Power	220V AC/50Hz *Others also available			
Battery Capacity	24V/12Ah 24V/7Ah		24V/4Ah	
Max. Output Current	2A @24V DC			
# of heat detectors connected	No limit *Except electronic-type			
# of smoke detectors connected	30/zone *Horing Lih manufactured			
Max. No. of Bells @25mA	40 per sounder circuit			
End of Line Resistor	4.7kΩ *One per zone			
Material	1.2mm steel plate			
Dimensions	550mm(H) 400mm(W) 150mm(D)	370mm(H) 340mm(W) 135mm(D)	320mm(H) 250mm(W) 100mm(D)	
Optional Features	LCD display (2x20) w	N/A		



AH-03233 Releasing Indicator

AH-03233

The display can be set according to customer's requirements.

AH-03232 Manual Pull Station

- Emergency Start/Stop switch, Auto/Manual key switch.
- Power LED, Releasing LED, Start LED, Stop LED, Auto LED, and Manual LED.
- Digital release countdown.

Specifications

Model	AH-03233		
Supply Voltage	24V DC 670mA (bulb) 310mA (LED)		
Light Source	1W bulb x 18 or ø5 LED RED x 28		
Display Type	Non-flash		
Material	0.8mm stainless steel		
Color	r Red		
Dimensions	155mm(H) x 405mm(W) x 60mm(D)		

Specifications

Model	AH-03232
Supply Voltage	24V DC
Material	1.2mm stainless steel
Color	Red
Dimensions	160mm(H) x 165mm(W) x 50mm(D)

QSP-120 Multi-Hazard Suppression Control Panel

- Panel and manual pull station count-down simultaneously.
- Discharge delay timer setting (20~999 seconds).
- Cross-zone detection confirmation makes better stability.
- Built-in phone jacks on both panel and manual pull station.
- Expandable to 5 cross-zone detection sections.
- Each section has manual/auto operation mode.
- Wiring trouble inspection.
- Through dipswitch to select the supervision on feed-back signal of agent discharge.
- All 24V output contacts are protected by fuse.

Model	QSP-120		
Power	220VAC 50/60Hz * others also available		
Battery Capacity	1 cross-zone: 24VDC 1.2Ah		
	5 cross-zone: 24VDC 4Ah		
Zone voltage	24VDC		
EOL Resistor	4.7kΩ		
Detection Type	Cross-zone detection		
# of heat detectors	No limit *Except electronic-type		
connected	No littic Except electronic type		
# of smoke detectors	25/zone *Horing Lih manufactured		
connected	23/2011e Floring Elit Manaratarea		
Dimensions(mm)	1 cross-zone : 350 (H) x 400 (W) x 130 (D)		
DITTIETISIOTIS(ITIITI)	5 cross-zone : 550 (H) x 400 (W) x 130 (D)		
Color	lvory		





Packing List

Model	Description	Packing	N.W(KG)	G.W(KG)	Measurement(mm)
QA16	1~4 loop with battery	1set/ctn	17.0	18.0	550×450×210
QA16	5~8 loop with battery	1set/ctn	24.0	26.0	650×550×200
QA01		100pcs/ctn	15.0	20.0	545×470×335
QA05		100pcs/ctn	15.0	20.0	545×470×335
QA06		100pcs/ctn	13.5	18.5	545×470×335
QA19	without base	60pcs/ctn	10.5	14.0	520×305×460
QA0817	without cover	100pcs/ctn	15.0	18.5	460×295×385
Q01-2	2-wire	100pcs/ctn	12.5	17.5	545×470×335
Q05-2	2-wire	100pcs/ctn	12.5	17.5	545×470×335
Q06-2	2-wire	100pcs/ctn	11.5	15.5	545×470×335
AH-0621-2	2-wire	100pcs/ctn	12.5	17.5	545×470×335
8011-2	2-wire	100pcs/ctn	12.5	17.5	545×470×335
AH-0715-2	2-wire	100pcs/ctn	12.5	17.5	545×470×335
8016-2	2-wire	100pcs/ctn	11.5	15.5	545×470×335
AH-0933	2-wire	100pcs/ctn	13.0	18.0	545×470×335
NQ12S		100pcs/ctn	14.0	19.0	550×440×330
NQ12BS		100pcs/ctn	14.0	19.0	550×440×330
AH-0311-2	2-wire	100pcs/ctn	15.0	20.0	550x440x330
AH-0315-2	2-wire	100pcs/ctn	15.0	20.0	550×440×330
AH-0316-2	2-wire	100pcs/ctn	14.0	19.5	550×440×330
AH-9315	2-wire	100pcs/ctn	15.5	20.0	545x470×335
AHR-871	2-wire	100pcs/ctn	13.0	18.0	545x470×335
AH-9920	2-wire	100pcs/ctn	9.0	13.5	545x470×335
AH-0014	2-wire	100pcs/ctn	15.0	20.0	545x470×335
NQ9S	Type 1	100pcs/ctn	16.0	21.0	550×440×330
NQ9F	Type 1	100pcs/ctn	15.0	20.0	550×440×330
QA31	Type 1	100pcs/ctn	15.5	20.0	550x440×280
QA23	2-wire	100pcs/ctn	13.5	18.5	550×440×330
AH-0822	without adaptor	100pcs/ctn	13.5	18.5	545x470×335
AH-0817	without adaptor	100pcs/ctn	13.5	18.5	460×295×385
AH-0217	without cover	100pcs/ctn	16.5	20.0	460×295×385
AH-9717	without base	60pcs/ctn	9.5	13.0	520×305×460
AH-03127-S	without base	50pcs/ctn	12.5	16.5	510x500x245
AH-03127-BS		50pcs/ctn	13.5	17.5	510x500x245
		20pcs/ctn	16.5	18.0	345×370×370
NQ618					560×230×285
NQ418		50pcs/ctn	19.0	21.0	
AH-0218		20pcs/ctn	17.0	19.5	345×370×370
AH-9719		100pcs/ctn	6.5	10.0	510×410×415
AH-01313		500pcs/ctn	17.0	22.0	510×410×415
AH-413		200pcs/ctn	6.0	9.5	460×295×385
QA12	10 zone without battery	1set/ctn	8.0	9.0	510×390×190
5-QA12	without battery	1set/ctn	5.0	6.0	385×320×170
QP112/212/412	with battery	1set/ctn	5.0	6.0	272×203×71
AH-03312-4L	without battery	1set/ctn	5.0	6.0	390×325×170
AH-03312-8L	without battery	1set/ctn	8.0	9.0	440×405×200
AH-03312-32L	without battery	1set/ctn	15.0	17.0	615×465×230
QSP-120	1 cross-zone with battery	1set/ctn	13.0	14.0	460×410×190
QSP-120	5 cross-zone with battery	1set/ctn	17.0	18.0	640×540×220
AH-03232		1set/ctn	0.5	1.0	230×190×120
AH-03233		1set/ctn	1.5	2.0	410×170×100



HORING LIH INDUSTRIAL CO., LTD.

4F, No. 18, Lane 327, Sec. 2, Chung Shan Road, Zhonghe Dist. (235), New Taipei City, Taiwan Tel: +886 2 22487599 Fax: +886 2 22407752

E-mail: export@horinglih.com Website: www.horinglih.com

European Office

Tel: +46 8 6426314 +372 671 5039 Fax: +46 8 6420235 +372 671 5040

E-mail: info@horing-europe.com ao@qts.ee